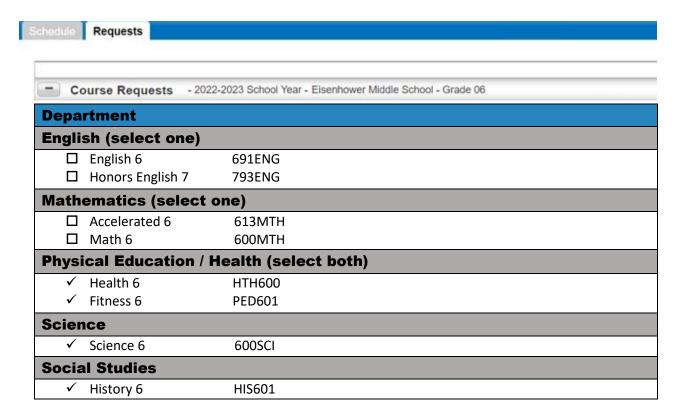
# **Grade 6 Course Requests**

## **Core Classes**

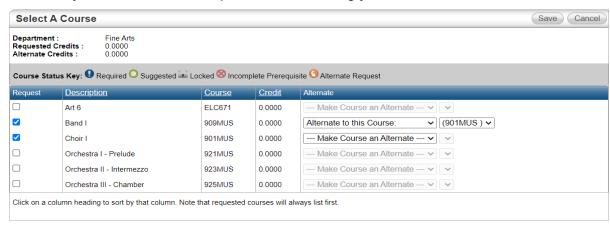


# **Elective Options** (Choose three semesters. Hint: the circles add up to 3.)

	Fine Arts (Pick one or r	nore)			
Request	Description	Course	Credit	Alternate (two drop down menus)	
				Alternate to the Course:	Course code of favorite
	①Art 6	ELC671	0.00	Make Course an Alternate	
	②Band I	611MUS	0.00	Make Course an Alternate	
	Ochoir I	601MUS	0.00	Make Course an Alternate	
	②Orchestra I - Prelude	921MUS	0.00	Make Course an Alternate	
	Orchestra II – Intermezzo *Instructor Approval	923MUS	0.00	Make Course an Alternate	
	Orchestra III – Chamber *Instructor Approval	925MUS	0.00	Make Course an Alternate	
	Other Electives				
Request	st Description Course Credit Alterna		Alternate (two dro	ate (two drop down menus)	
				Alternate to the Course:	Course code of favorite
	②Avid 6 *Instructor Approval	ELC671	0.00	Make Course an Alternate	
	Exploring Industrial Tech 6	ELC651	0.00	Make Course an Alternate	
	①Exploring Robotics	ELC941	0.00	Make Course an Alternate	
	OIntegrated Tech I	ELC927	0.00	Make Course an Alternate	
	①Lifetime PE	PED925	0.00	Make Course an Alternate	

Make sure to choose Alternate to this course: for your alternates to your first-choice electives.

This is what you will see in the computer when choosing your electives:



Notice that the course code for your alternate is the SAME as the course code for your first choice!

## Each class is only a first choice **OR** an alternate choice



What is an alternate choice? If you can't get your first-choice class, we will try to give you your alternate (second choice) class instead.

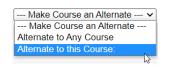
## Now let's enter your selections in Home Access Center!

## **Making Fine Arts and Electives Choices**

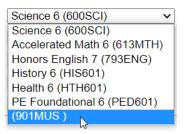
#### **Fine Arts**

**Step 1**: Put a check next to the two **Fine Arts** classes you want, **both** your first and second choice.

<u>Step 2:</u> Next to your second choice **Fine Art** class, click the alternate dropdown and select "Alternate to this course:"



**Step 3:** In the new dropdown that just appeared, select the code for your first-choice **Fine Art** class.



### **Other Electives**

<u>Step 1</u>: Put a check next to all other elective classes you want, **both** first-choice classes, and alternate choices.

<u>Step 2:</u> Next to your alternate class or classes, click the alternate dropdown and select "Alternate to this course:"

Step 3: In the new dropdown that just appeared, select the code for your first-choice class.

#### **LAST STEP:** Double Check Selections

- ☐ I have three semesters of electives CHECKED.
- I have CHECKED an alternate for each first-choice elective.
- My course codes next to my alternate matches my first-choice class

# **Elective Request Planning Guide**

## This guide will help me determine:

- What electives do I want to take?
- If I can't get my first-choice classes, what are my second choices?

arts	
<u>1</u> : Write down your top TWO Fine Art Elective Options	3
Circle your second Choice, this is your alternate.	
Write the Course code for your first choice:	
Time the course coust of year met energy.	
er Electives	
1: Write down your top TWO Elective Options	
	Course Code: _
	Course Code: _
2: Write down TWO more Elective Options, these are	your alternates.